


Biofor®

biofiltration of urban and industrial wastewater

urban wastewater



a high-performance process with multiple applications and advantages

o a competitive process

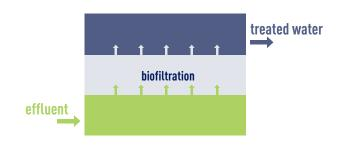
suitable for all types of effluents to comply with environmental standards

a compact and modular solution

to respond to the constraints of space and architectural integration

Biofor® = 2 operations in one structure filtration and intensive biological treatment

SUEZ: **recognised expertise** in biofiltration with more than 1,000 installed units worldwide



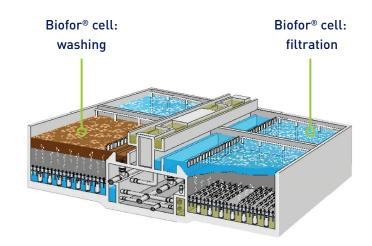
Biofor®: the biofiltration by SUEZ

Biofiltration was developed by SUEZ in the 1980s as part of the Biofor® process, which is an upflow biological reactor. The Biolite, which is the filtering material, is placed in the reactor and serves as a support for microorganisms. Feedback has allowed a selection of varied and optimal sort of Biolite and aeration system, and has led to develop two main families of Biofor®: "aerated" and "non-aerated" Biofor®.

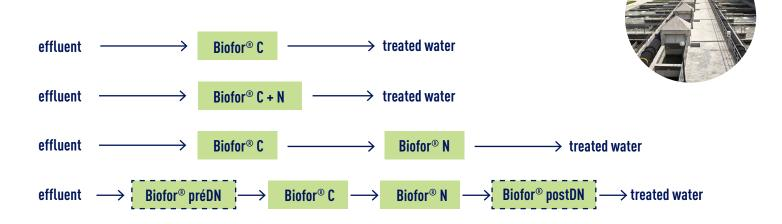


Biofor® technology...

The effluent to be treated is continuously fed into a biological reactor called a "biofilter", passing through filtering materials that retain the suspended solids. Carbon and / or nitrogen pollution is eliminated thanks to the development of natural bacteria into a fixed biofilm (purifying biomass) on a mineral support that is also natural. A filtering material washing is regularly activated to restore the filtering and purifying capacity of the biofilter.



the Biofor® treatment lines in urban and industrial wastewater



a Biofor® range to meet even the most demanding discharge constraints

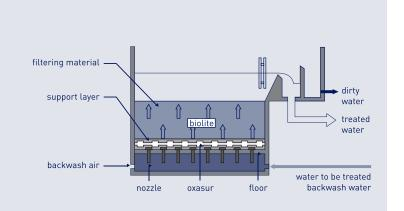
Biofor® type		application	parameters
aerated Biofor®	Biofor® C	carbon (BOD)	water velocity= 3-16 m³.m ⁻² .h ⁻¹
			loading applied= 3-6 kg BOD.m ⁻³ .d ⁻¹
	Biofor® CN	carbon and nitrification	water velocity= 3-12 m³.m ⁻² .h ⁻¹
			loading applied= 1.2 ⁻² kg BOD.m ⁻³ .d ⁻¹
			nitrified loading= 0.4-0.6 kg N-NH ₄ .m ⁻³ .d ⁻¹
	Biofor® N	tertiary nitrification	water velocity= 3-12 m³.m ⁻² .h ⁻¹
			nitrified loading= 1.2-1.6 kg N-NH ₄ .m ⁻³ .d ⁻¹
non aerated Biofor®	Biofor® pre-DN	upstream denitrification	water velocity= 10-30 m³.m ⁻² .h ⁻¹
			denitrified loading= 1.0-1.5 kg N-N0 ₃ .m ⁻³ .d ⁻¹
	Biofor® post-DN	downstream denitrification (methanol added)	water velocity= 10-35 m³.m ⁻² .h ⁻¹
			denitrified loading= 3.5-5 kg N-NO ₃ .m ⁻³ .d ⁻¹

Biofor® allows . . .

an advanced treatment of suspended solids (SS) and carbon and / or nitrogen pollution with no odour impact

saves space thanks to its modular design and cuts out of the clarification stage

simplified and reduced construction with ranges of pre-sized units



... what it can do for you



a few

references . . .

1,150 Biofor® in process throughout the world

73,800 m² of filtering media

petrochina (refinery)
Chengdu (China) - 60,000 m³/d



Malta - 60,000 m³/d



Xiamen (China) - 300,000 m³/d



El Segundo (California, USA) - 236,000 m³/d



Joong Ang Pusan (Korea) - 111,000 m³/d



Louis Fargues (Bordeaux, France) - 276,500 m³/d (447,000 PE)



Amphora (Toulon, France) - 86,400 m³/d (100,000 PE)



Grenoble Alpes Métropole (France) - 400,000 PE

